



# **PBSK210**

SPECTRUM-AUDIO Bluetooth® LED Speaker User Manual

# Before You Begin...

## READ CAREFULLY AND KEEP THIS MANUAL

## Customer Support

For any questions or problems with your product, please visit our website at customersupport123.com.



To ensure safe and proper use, read all safety information before using the device. Only use with manufacturer-approved batteries, chargers, accessories, and supplies.

- THIS DEVICE IS NOT ATOY, keep away from children and pets.
- . Do not disassemble, modify, or repair the device,
- Do not expose to extreme temperatures (heat or cold), open flames, humid, or wet conditions.

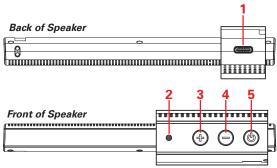
### · Do not submerge in water.

- Low power may cause poor Bluetooth connection or sound distortion.
- . Do not overcharge battery.
- . If using with a USB adapter, make sure the adapter is not damaged.
- Do not allow the USB port or the connectors of the supplied USB cable to be exposed to dust or water, or to come into contact with any conductive materials such as liquids, metallic powders, etc.
- The speaker contains a built-in battery and should not be disposed of with regular household waste. Please consult the local authorities on the correct way to dispose of this device.

## In the Box

- PBSK210 Wireless Speaker (x1)
- USB Type-C Charging Cable (x1)
- User Manual (x1)

## Location of Controls



- 1. USB Type-C Charging Port
- 2 LFD Indicator
- 3. + Button:

Press: Change LED light mode Press + hold: Increase volume

4 - Button:

Press: Skip to next track

Press + hold: Decrease volume

5. (b) Button:

Press: Play/pause

Press + hold: Power ON/OFF

# **Getting Started**

## Charging the Speaker

Plug the small connector of the included charging cable into the charging port on the back of the speaker. Plug the large connector into a USB power source, such as the USB port on a computer, or a **5V/1A USB adapter** (not included).

The charging LED indicator will **turn RED** while charging and turn OFF when fully charged.

## Powering ON/OFF

- Press + hold the () button to power ON and OFF.
- When powered ON, the speaker will automatically enter Bluetooth pairing mode, and may automatically re-pair to a previously-paired device nearby.



## Bluetooth Pairing

- Power the speaker ON. The speaker will enter Bluetooth pairing mode, and the LED indicator will quickly flash BLUE.
- Set your mobile device to search for Bluetooth devices. When the list appears, select PBSK210 from the found devices.
- After a successful pairing, a tone will be heard and the LED indicator will turn solid BLUE.

## Adjusting Volume

Volume can be adjusted with the buttons on the front of the speaker or with the controls on your paired device.

• Press + hold the + button to increase volume.

• Press + hold the — button to decrease volume.

# Adjusting Playback

When connected to a Bluetooth device, playback can be controlled with your connected device, or with the speaker controls listed below.

Press the button to pause playback. Press again to resume.
Press the button to skip to the **next** track.

Press the — button to skip to the **next** track.

# Using the LED Lights • Press the + button to flin the

 Press the + button to flip through the different LED light modes, including to turn the lights ON and OFF.

# Compliance Information

### FCC Information

This device complies with Part 15 of the FCC Rules.

Caution: Any changes or modifications not expressly approved could void the user's authority to operate the equipment.

Note: This equipment has been tested and found to comply with the limits for a Class B digital device, pursuant to part 15 of the FCC Rules. These limits are designed to provide reasonable protection against harmful interference in a residential installation. This equipment generates, uses and can radiate radio frequency energy and, if not installed and used in accordance with the instructions, may cause harmful interference to radio communications. However, there is no guarantee that interference will not occur in a particular installation. If this equipment does cause harmful interference to radio or television reception, which can be determined by turning the equipment off and on, the user is encouraged to try to correct the interference by one or more of the following measures:

- · Reorient or relocate the receiving antenna.
- . Increase the separation between the equipment and receiver.
- Connect the equipment into an outlet on a circuit different from that to which the receiver is connected.
   Consult the dealer or an experienced radio/TV technician for help.

This device complies with Part 15 of the FCC Rules. Operation is subject to the following two conditions: (1) This device may not cause harmful interference, and (2) this device must accept any interference received, including interference that may cause undesired operation.

### Radiation Exposure Information

The device has been evaluated to meet general RF exposure requirement. The device can be used in portable exposure condition without restriction.


## WARNING Li-ion Battery Inside

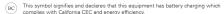
This product is fitted with a Li-ion battery. Do not damage, open, or dismantle the battery and do not use it in damp and/or corrosive conditions. Use only with compatible chargers. Never dispose of batteries in a fire, and never expose them to high temperatures. Do not expose the product to temperatures exceeding 60°C (140°F).


### Rating Label Definitions

Direct current symbol.











# Warranty Information

### 90-day Limited Warranty

Territory: United States

### LIMITED WARRANTY TO ORIGINAL CONSUMER

This product (including any accessories included in the original packaging) as supplied and distributed new by an authorized retailer is warranted by Southern Telecorn, Inc. to the original consumer purchaser against defects in materials and workmanship ("Warranty") as follows:

### To obtain warranty service:

### Visit our customer support portal: www.customersupport123.com and select "Support".

 Select the brand, fill out the corresponding form (exchanges require dated proof of purchase from an authorized retailer) then submit your request.

Your product will be repaired or replaced, at our option, for the same or similar model of equal value if examination by the service center determines this product is defective. Products received damaged as a result of shipping will require you to file a claim with the carrier.

### Warranty service not provided

This warranty does not cover damage resulting from accident, misuse, abuse, improper installation or operation, lack of reasonable care, musthforeign demidication including software modifications such as the installation of outsum firmware. This warranty is voided in the event any unauthorized person opens, alters or repairs this product. All products being returned to the authorized service center for pragin must be suitably packaged.

NO WARRANTIES, WHETHER EXPRESS OR IMPLED, INCLUDING, BUT NOT LIMITED TO, ANY IMPLIED WARRANTIES OF MERCHANTABILITY OR FITNESS FOR A PARTICULAR PURPOSE, OTHER THANTHOSE EXPRESSY DESCRIBED ABOVE SHALL APPLY. DISTRIBUTOR FURTHER DISCLAIMS ALL WARRANTIES AFTER THE EXPRESS WARRANTY PERIOD STATED ABOVE. NO OTHER EXPRESS WARRANTY OR HOLARANTY GIVEN ANY PERSON, IRIM OR ENTITY WITH RESPECT TO THE PRODUCT SHALL BE BINDING ON DISTRIBUTOR, REPAIR, REPLACEMENT, OR REFUND OF THE ORIGINAL PURCHASE PRICE AT DISTRIBUTOR'S SOLE DISCRETION. ARE THE EXCLUSIVE REMEDIES OF THE CONSUMER. IN NO EVENT WILL DISTRIBUTIOR OR HIS WANDFACTURED THE EXCLUSIVE REMEDIES OF THE CONSUMER. IN NO EVENT WILL DISTRIBUTIOR OR HIS WANDFACTURED STATE BE LIABLE FOR ANY INCIDENTAL, DIRECT, INDIRECT, SECALA, PUNITIVE OR CONSEQUENTIAL DANAGES ISSUCH AS, BUT NOT LIMITED TO, DAMAGES FOR LOSS OF PROFITS, BUSINESS, SAMINGS, DATA OR RECORDS CAUSED BY THE USE, MISSUS OR INABILITY TO USE THE ORIGINAL CONSUMER'S SOCIETA OF THE WARRANTY SHALL NOT EXCENT FOR THE WARRANTY SHALL NOT EXCENT FOR THE PRODUCT SOLD BY DISTRIBUTOR. THIS WARRANTY SHALL NOT EXTEND TO ANYONE OTHER THAN THE ORIGINAL CONSISSIONED PERSONED.

Some countries, states or provinces do not allow the exclusion or limitation of incidental or consequential damages or allow the exclusion or limitation or survainties, so limitation or exclusions may not apply to you. This warranty gives you specific legal rights, and you may have other rights that vary from state to state or province to province. Contact your authorized retailer to determine if another warranty angles.





Designed in US Printed in China v1. 04-2022