packard bell



2-IN-111.6"

TABLET/LAPTOP

INCLUDES KEYBOARD & DOCK

USER GUIDE M11550X



Care & safety precautions

- During charging, keep your device and adapter near room temperature for efficient battery charging.
- New batteries are not fully charged.
- New batteries or batteries stored for a long time may take more time to charge.
- The included adapter is intended for indoor use only
- Service should only be provided by an authorized service provider.
- Never attempt to disassemble, repair or modify the tablet yourself. Do not use the tablet in rain or other wet locations.
- Avoid spilling any liquid on the tablet.
- · In case the tablet gets wet, unplug all cables and turn off the tablet.
- Do not attempt to dry the tablet with an external heat source. Unplug all cables and turn off the tablet before cleaning.
- Use a soft, lint-free cloth to clean the tablet and display.
- Do not use household cleaners, solvents, alcohol, or abrasives to clean the tablet.
- Routinely check the tablet for proper and safe conditions. If there is any damage, or broken parts, remove the tablet from use,
- If for any reason the screen (display) is fractured or cracked immediately remove this product from use and contact Customer Support
- It is rare but possible for seizures to be triggered by light flashes or patterns such as those on computer or TV screens. To reduce exposure to this potential hazard, play/watch in a well-lit room, sit an appropriate distance from the screen and take 10- to 15-minute breaks every hour.
- Keep out of reach of children under 3 years of age.
- Children pulling on the cord could cause the computer monitor or other equipment to which the device is connected to fall with possibility of property damage, serious injury, or death. Adult supervision required during use.
- Long-term exposure to loud sounds, at high volume, may result in permanent hearing loss. When using headphones or earbuds, it is recommended that the product is listened to at lower volumes for shorter periods of time.
- Set the volume while in a quiet environment; turn the volume down if you cannot hear the people speaking near you. Limit the listening time to 90 minutes, followed by a quiet period. The louder the volume, the less time required before your hearing. may be affected.
- · If you experience ringing in your ears or hear muffled speech, stop listening and have your hearing checked.

WARNING: TO REDUCE THE RISK OF FIRE OR ELECTRICAL SHOCK, DO NOT EXPOSE THIS PRODUCT TO RAIN OR MOISTURE.



THE LIGHTNING ELASH WITH ARROWHEAD SYMBOL WITHIN AN EOUILATERAL TRIANGLE. IS INTENDED TO ALERT THE LISER TO THE PRESENCE OF LININSLILATED "DANGEROLIS VOLTAGE" WITHIN THE PRODUCT'S ENCLOSURE THAT MAY BE OF SUFFICIENT MAGNITUDE TO CONSTITUTE A RISK OF ELECTRIC SHOCK TO PERSONS

WARNING

RISK OF ELECTRIC SHOCK DO NOT OPEN

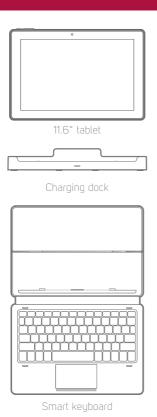
WARNING: TO REDUCE THE RISK OF ELECTRIC SHOCK DO NOT REMOVE COVER (OR BACK)

NO LISER SERVICEARLE PARTS INSIDE REFER SERVICING TO OUALIFIED SERVICE PERSONNEL



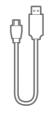
THE EXCLAMATION POINT WITHIN THE FOUIL ATERAL TRIANGLE IS INTENDED TO ALERT THE LISER TO THE PRESENCE OF IMPORTANT OPERATING AND MAINTENANCE (SERVICING) INSTRUCTIONS IN THE LITERATURE ACCOMPANYING THE PRODUCT

In the box





User guide

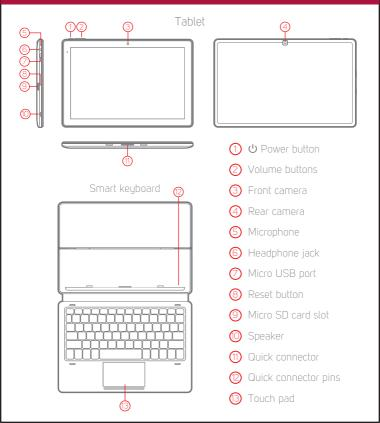


USB cable

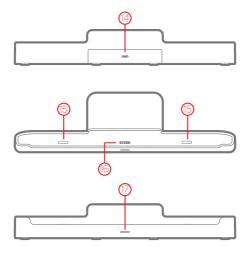


USB charger

Buttons, ports & hardware



Charging dock



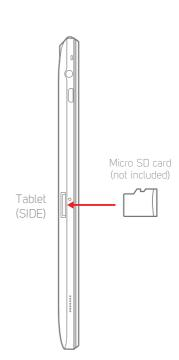
- Micro USB port
- (5) Docking pins
- (6) Quick connector pins
- Indicator light

Expanding the storage

Inserting a Micro SD card

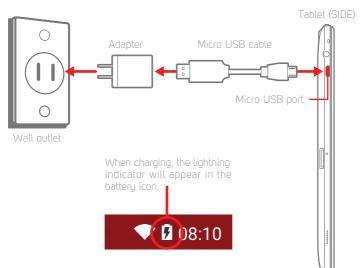
To install a Micro SD card into the tablet, carefully insert the card as shown below into the card slot until it clicks and locks into place.

To remove the Micro SD card, gently press it inward to eject.



Charging

Connect the tablet to a wall outlet using the included adapter as shown below.





- · Turn off Wi-Fi when it's not in use.
- Lock the tablet (turning the display off) to shorten charging time.
- To optimize battery time and performance, adjust the "Brightness" and "Screen timeout" options in the Settings panel.
- It is recommended to keep the brightness level at 50% or under if the tablet is in use while charging.

Power ON / OFF & Reset

Turning on the tablet

Press & hold the $\ensuremath{\boldsymbol{\upsilon}}$ button until the startup screen appears.

Power off the tablet

Press & hold the $oldsymbol{\phi}$ button until the "Power off" option appears.

Briefly press the $\ensuremath{\sigma}$ button. (Lock the tablet to conserve the battery).

Unlock the tablet Briefly press the $\ensuremath{\sigma}$ button, and slide the "Lock icon" up.

If the tablet malfunctions or freezes, you can use the reset button.

To reset the tablet, take a metal pin (such as the end of a paper clip) and gently push the recessed reset button on the side of the tablet as shown below.

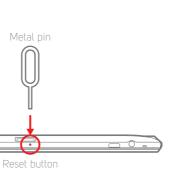
The tablet will shut down

Press the power button to start the tablet.





Lock screen



Turning on

Press and hold the $\ensuremath{\mathfrak{O}}$ Power button to get started.

packard bell

android

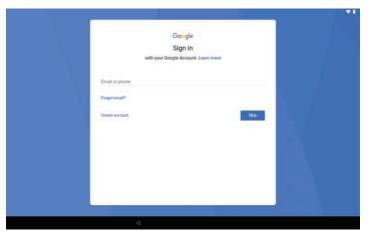
Startup screen





Setup wizard

To use the Google Play store, sign into or create a Google account.



Google account



Google Play



Google Play

Google Play is a digital content experience from Google™ where you can find and enjoy your favorite music, movies, TV shows, books, and Android apps and games. It's your entertainment hub: you can access it from the web or from your Android device, and all your content is instantly available across your devices.







Plau Music

Home Screen

Home Screen Say Yely Cooper & Say Yely Cooper &

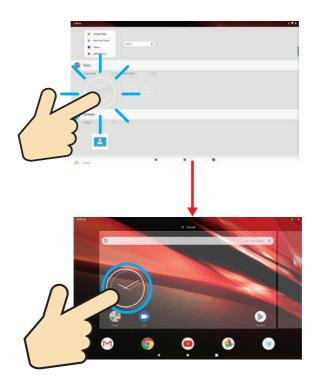
Home

Multitasking

Widgets

To add a widget, press and hold anywhere on the home screen, and select the "Widgets" option.

Press and hold a widget and place it on the home screen as shown below.



Swipe up the home screen to access the Apps Screen.



Home Screen



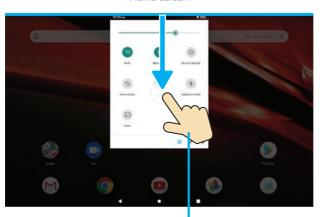
Apps Screen

Notifications and Quick Settings

Notifications panel

Swipe down from the top edge of the screen to display the Notifications panel where you can browse and reply to your emails, check software updates, reminders and more.

Home screen

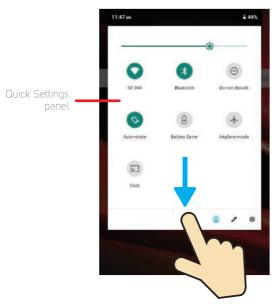


Swipe down once

Quick Settings panel

Swipe down twice from the top edge of the screen to expand and access the Quick Settings panel, where you can easily enable/disable Wi-Fi, Bluetooth, Airplane mode and other settings.

Quick Settings panel



Swipe down twice

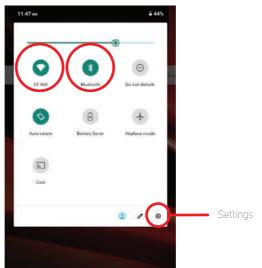
Connecting

Wi-Fi and Bluetooth®

To enable/disable Wi-Fi or Bluetooth®, simply tap the icons on the Quick Settings panel as shown below.

To access more settings options, select the icon.





Cast screen

Show your tablet's screen on devices with Miracast Wireless display capabilities:

- Turn on the Miracast feature on your Miracast supported TV or Miracast dongle (not included).
- 2. Connect your tablet to the same Wi-Fi network as your Miracast enabled TV.

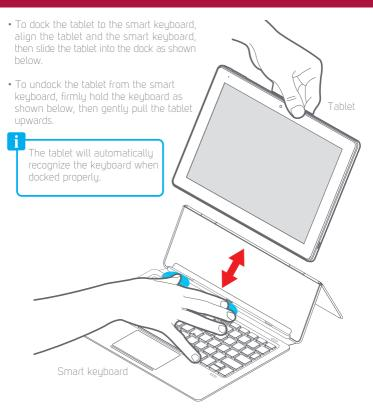


 ${\it 4. Select "Enable wireless display", then select the available display that will appear.}\\$



Optimal video performance is achieved with videos that are 720p or under.

Smart keyboard





The touch pad does not have a mechanical click. Tap to select.









Charging Dock

Connect the Micro USB cable and adapter that were included with your tablet to the dock as shown below. When the tablet is inserted properly into the dock, the indicator light turns on. Micro USB Adapter

Legal information

FCC Part 15:

This device complies with Part 15 of the FLL Rules. Operation is subject to the following two conditions: (1) this device may not cause harmful interference, and (2) this device must accept any interference received, including interference that may cause undesired operation

Warning: Changes or modifications to this unit not expressly approved by the party responsible for compliance could void the user's authority to operate the equipment.

NOTE: This equipment has been tested and found to comply with the limits for a Class B digital device, pursuant to Part 15 of the FCC Rules. These limits are designed to provide reasonable protection against harmful interference in a residential installation. This equipment generales, uses and can radiale radio frequency energy and, if not installed and used in accordance with the instructions, may cause harmful interference to radio communications. However, there is no guarantee that interference will not occur in a particular installation. If this equipment does cause harmful interference to radio or television reception, which can be determined by turning the equipment off and on, the user is encouraged to try to correct the interference by one or more of the following measures:

- Reorient or relocate the receiving antenna
- Increase the separation between the equipment and receive
- Lonnect the equipment into an outlet on a circuit different from that to which the receiver is connected
- Consult the dealer or an experienced radio/ TV technician for help

Information Regarding Exposure to Radio Frequency Energy

Your device is designed and manufactured not to exceed the emission limits for exposure to RH- energy set by the Federal Communication Commission of the United States (FCC). Information on your Device is on file with the FCC and can be found under the Display Gran section of http://www.fcc.gov/oet/ea/ after searching on the FCC ID for your Device, which can be found on the back of the Device

ir your electronic device has internal memory on which personal or omer conhidental data may be storied, you may want to persorm a data sanitization process before you dispose of your device to assure another party cannot access your personal data. Data sanitization varies by the type of product and its software, and you may want to research the best sanitization process for your device before disposal. You may also check with your local recycling facility to determine their data sanitization procedures during the recycling process

Specific Absorption Rate (SAR)

This device meets the government's requirements for exposure to radio waves. The Specific Absorption Rate (SAR) limit set by the FCC is 1.6W/kg. The highest SAR value reported to the FCC for this device is 1.358W/kg and complies with this limit.

Battery Disposal & Recycle

This device contains a Lithium-ion battery. The battery must be recycled or disposed of properly. Contact your local waste management office for information on battery recycling or disposal. 28-800-822-8837





Designed and distributed by Southern Telecom Inc. 5601 1st Avenue Brooklyn, NY 11220 © 2021 All Rights Reserved. Made in China.

Packard Bell® is a registered trademark of JMM Lee Properties, LLC and is used under license.

Google, Android, Google Play and other marks are trademarks of Google LLC;

The Bluetooth word mark and logos are owned by the Bluetooth SIG. Inc.

All other trademarks and trade names are those of their respective owners

Limited Warranty

LIMITED WARRANTY TO ORIGINAL CONSUMER

This Product including any accessories included in the original packaging) as supplied and distributed new by an authorized retaile its warranded by Southern Telecom, Inc. to the original consumer purchaser against defects in materials and workmanship ("Warranty" as follows:

Product Type: Tablet, Territory: United States/Canada, Parts Warranty: 1 Year, Labor Warranty: 1 Year

To obtain warranty service

- Call the Customer Support number located below or on to our website portal to receive an SRO number.
- Provide proof of the date of purchase within the package (Dated bill of sale
- Prepay all shipping costs to the authorized service center, and remember to insure your return.
- Include a return shipping address (no P.O. Boxes), a telephone contact number, and the defective unit within the package
- Describe the defect or reason you are returning the product

Customer Support:

1-877-768-8481 (Toll Free) www.southerntelecom.com Monday - Friday: 8AM - 10PM (EST) Click on "Product Support"

Your product will be repaired or replaced, at our option, for the same or similar model of equal value if examination by the service center determines this product is defective. Products received damaged as a result of shipping will require you to file a claim with the rarrier

The shipping address of the authorized service center is:

Customer Service Dept. 36 c/o Southern Telecom 400 Kennedy Drive

Warranty service not provided

This warranty does not cover damage resulting from accident, misuse, abuse, improper installation or operation, lack of reasonable care, unauthorized modification including software modifications such as the installation of custom firmwares. This warranty is voided in the event any unauthorized person opens, alters or repairs this product. All products being returned to the authorized service center for repair must be suitably packaged.

NO WARRANTIES, WHETHER EVPRESS OR IMPUED, INCLUDING, BUT NOT LIMITED TO, ANY IMPUED WARRANTIES OF MERCHANTABILITY OR FITNESS FOR A PARTICULAR PURPOSE, OTHER THAN THOSE EXPRESS VIDESCRIBED ABOVE SHALL APPLY, DISTRIBUTOR FUTTHER DISCLAIMS ALL WARRANTIES AFTER THE EXPRESS WARRANTY PERIOD STATED ABOVE. NO OTHER EXPRESS WARRANTY OR GUARANTY GIVEN BY ANY PERSON, FIRM OR ENTITY WITH RESPECT OTHER PRODUCT SHALL BE BINDING ON DISTRIBUTOR. REPAIR, REPLACEMENT, OR REFIND OF THE ORIGINAL PURCHASE PRICE - AT DISTRIBUTOR'S SOLE DISCRETION - ARE THE EXCLUSIVE REMEDIES OF THE CONSUMER. IN NO EVENT WILL DISTRIBUTOR OR ITS MANUFACTURERS BE LIBREF FOR ANY INCOBATIAL, DIRECT, INDUSTRICE, SPECIAL, PUNITIVE OR CONSEQUENTIAL DAMAGES, SCUAL AS QUIT OUT MIMITED ADMAGES (SUCH AS QUIT OUT MIMITED ADMAGES SUCH AS QUIT OUT MIMITED ADMAGES SAVINGS, DATOR OR RECORDS). CAUSED BY THE LEW, MISLES OR INABILITY OLD ETHE PRODUCT. EXCEPT AS STATED HEREIN, NO OTHER WARRANTIES SHALL APPLY, NOTWITHSTANDING THE FOREGOING, CONSUMER'S RECOVERY AGAINST DISTRIBUTOR. SHALL NOT EXCEPT HE PURCHASES THE PRODUCT SOLD BY DISTRIBUTOR. THIS WARRANTY SHALL NOT EXTEND TO ANYONE OTHER THAN THE ORIGINAL CONSUMER AS THE PURPOSITION OF THE PRODUCT SOLD BY DISTRIBUTOR. THIS WARRANTY SHALL NOT EXTEND TO ANYONE OTHER THAN THE ORIGINAL CONSUMER WHO PICKHASES THE PRODUCT SAND TO TRANSFERABLE.

Some countries, states or provinces do not allow the exclusion or limitation of incidental or consequential damages or allow limitations on warranties, so limitation or exclusions may not apply to gour. This warrantly gives gou specific legal rights, and gour may have other rights that vary from state to state or province to province. Contact your authorized retailer to determine if another warranty applies