# Brookstone<sup>®</sup>

## SIGNAL PRO

Wireless Earpiece



## TABLE OF CONTENTS

compliance imormatic	"
Before You Begin	
Additional Warnings	
I (I D	

Charging the Headset ......5 Powering ON/OFF ..... Plaving Music ......6 Adjusting Volume & Playback ......6 Bluetooth Pairing .......6 Phone Calls 7

Warranty Information .....

	111atiO11
Roforo Vou Rogin	

Getting Started

ampliance Information

Location of Controls

Pairing Your Eaphone .....

#### **FCC** Information

This device complies with Part 15 of the FCC Rules.

Caution: Any changes or modifications not expressly approved could void the user's authority to operate the equipment.

Note: This equipment has been tested and found to comply with the limits for a Class B digital device, pursuant to part 15 of the FCC Rules. These limits are designed to provide reasonable protection against harmful interference in a residential installation. This equipment generates, uses and can radiate radio frequency energy and, if not installed and used in accordance with the instructions, may cause harmful interference to radio communications. However, there is no guarantee that interference will not occur in a particular installation. If this equipment does cause harmful interference to radio or television reception, which can be determined by turning the equipment off and on, the user is encouraged to try to correct the interference by one or more of the following measures:

- Reorient or relocate the receiving antenna.
- Increase the separation between the equipment and receiver.
- Connect the equipment into an outlet on a circuit different from that to which the receiver is connected.
- -- Consult the dealer or an experienced radio/TV technician for help.

This device complies with Part 15 of the FCC Rules. Operation is subject to the following two conditions: (1) This device may not cause harmful interference, and (2) this device must accept any interference received, including interference that may cause undesired operation.

#### Radiation Exposure Information

This device has been evaluated to meet general RF exposure requirements. The device can be used in portable exposure conditions without restriction.

#### LITHILIM POLYMER BATTERY WARNINGS

This device contains a non-removable Lithium-Polymer battery. The battery must be recycled or disposed of properly. Contact your local waste management office for information on battery recycling or disposal.



## Rating Label Definitions

=== Direct current symbol.



This symbol signifies the product must not be discarded as household waste, and should be delivered to an appropriate collection facility for recycling. Proper disposal and recycling helps protect natural resources, human health and the environment



This symbol signifies and declares that this equipment has battery charging which complies with California CEC and energy efficiency.



This symbol signifies that this is a wireless device powered by Bluetooth® technology. The Bluetooth® word mark and logos are registered trademarks owned by Bluetooth SIG, Inc., used under license.



This symbol represents FCC Declaration of Conformity and compliance.

## Before You Begin...

#### READ THIS MANUAL CAREFULLY AND SAVE FOR FUTURE REFERENCE

To ensure safe and proper use, read all safety information before using the device. Only use with manufacturer-approved batteries, chargers, accessories, and supplies.

- THIS DEVICE IS NOT A TOY, do NOT allow children or pets to use or play with this device.
- Do not disassemble, modify, or repair the device.
- Do not expose the device to extreme temperatures (heat or cold), open flames, humid, or wet conditions.
- Do not submerge in water.
- Low power may cause poor Bluetooth connection or sound distortion.
- Do not overcharge battery.
- If using with a USB adapter, make sure the adapter is not damaged.
- Do not allow the USB port or the connectors of the supplied USB cable to be exposed to dust, or water, or come into contact with any conductive materials such as liquids, metallic powders, etc.
- This device contains a built-in battery and should not be disposed of with regular household waste. Please consult the local authorities on the correct way to dispose of this device.
- Always be aware of your surroundings when using the headset
- Never use headset while driving a vehicle, riding a bicycle, or operating anything that requires your undivided attention

#### In the Box

- BSBTH11 Wireless Headset (x1)
- Micro-USB Charging Cable (x1)
- Instruction Manual (x1)

#### Location of Controls

- 1. [◄»] Volume switch
- 2. [(b)] Power switch
- 3. [ 🖞 ] Micro USB port
- 4. [ 🕻 ] Calling button
- 5. [ **J** ] Play / pause



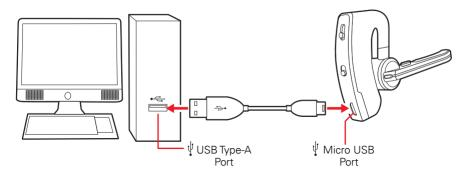
## Pairing Your Earphone

Go to your device setting and activate the bluetooth feature, then search for devices, Find the earphones which appears as "BSBTH11" on the device list and pair, the voice prompt will alert you if the pairing is successful

### Charging the Headset

Plug the Micro USB (small) connector of the included USB charging cable into the Micro USB port of the headset. Plug the USB Type-A (large) connector into a USB power source such as the USB port on a computer, or into a 5V/1.5A USB adapter (not included) and plug into a wall socket

The headset LED indicator will slowly flash RED while charging and turn solid RED when fully charged. On low battery, the headset will automatically power OFF. Please recharge when this happens.



## Powering ON/OFF

- Slide up the [ (b)] switch to power ON, slide it down to power OFF.
- When powered on, a voice will be heard and the headset will enter Bluetooth pairing mode.

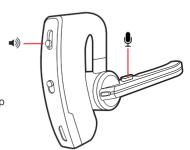
  They may automatically re-pair to any nearby, previously-paired device with Bluetooth enabled.
- The headset will automatically power OFF if it is not paired to a Blutooth device after 5 minutes.

## Playing Music

To listen to music on the headset, you must be paired to a Bluetooth-enabled device. Consult the Bluetooth Pairing below for further instruction.

### Adjusting Volume & Playback

- Press the [ ] button to play and pause music.
- To change the volume, long slide the [◄»] switch to the top to volume up, and long slide it to the bottom to volume down.
- To change the track, short slide [◄) switch to the top for next song, and short slide it to the bottom for previous song.



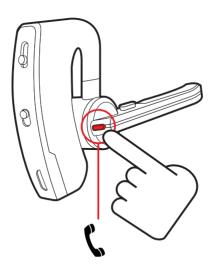
## Bluetooth Pairing

- 1. Power the headset on,the LED indicator will flash blue quickly, then flash both red and *BLUE* quickly into the pairing mode.
- 2. Go into your device's Bluetooth Settings, and search for new devices. When it appears, select BSBTH11 from the list of found devices.
- 3. After a successful pairing, the LED indicator will turn off.

#### Phone Calls

To use the phone functions on the headset, you must be connected to a Bluetooth-enabled device.

- Press the [ \( \) ] button to answer / hang up an incoming phone call. Playback will automatically pause.
- Press + hold the [ \( \) button for 3 seconds to reject an incoming call.



### 90-day Limited Warranty

Territory: United States/Canada

#### LIMITED WARRANTY TO ORIGINAL CONSUMER

This product (including any accessories included in the original packaging) as supplied and distributed new by an authorized retailer is warranted by Southern Telecom, Inc. to the original consumer purchaser against defects in materials and workmanship ("Warranty") as follows:

#### To obtain warranty service:

- Visit our customer support portal: www.customersupport123.com
- Select the brand and model of your device
- Select **Service Request** and fill out the form to begin your inquiry
- Exchanges require dated proof of purchase from an authorized retailer

Your product will be repaired or replaced, at our option, for the same or similar model of equal value if examination by the service center determines this product is defective. Products received damaged as a result of shipping will require you to file a claim with the carrier.

#### Warranty service not provided

This warranty does not cover damage resulting from accident, misuse, abuse, improper installation or operation, lack of reasonable care, unauthorized modification including software modifications such as the installation of custom firmware. This warranty is voided in the event any unauthorized person opens, alters or repairs this product. All products being returned to the authorized service center for repair must be suitably packaged.

NO WARRANTIES, WHETHER EXPRESS OR IMPLIED, INCLUDING, BUT NOT LIMITED TO, ANY IMPLIED WARRANTIES OF MERCHANTABILITY OR FITNESS FOR A PARTICULAR PURPOSE, OTHER THAN THOSE EXPRESSLY DESCRIBED ABOVE SHALL APPLY. DISTRIBUTOR FURTHER DISCLAIMS ALL WARRANTIES AFTER THE EXPRESS WARRANTY PERIOD STATED ABOVE. NO OTHER EXPRESS WARRANTY OR GUARANTY GIVEN BY ANY PERSON,

FIRM OR ENTITY WITH RESPECT TO THE PRODUCT SHALL BE BINDING ON DISTRIBUTOR. REPAIR, REPLACEMENT, OR REFUND OF THE ORIGINAL PURCHASE PRICE - AT DISTRIBUTOR'S SOLE DISCRETION - ARE THE EXCLUSIVE REMEDIES OF THE CONSUMER. IN NO EVENT WILL DISTRIBUTOR OR ITS MANUFACTURERS BE LIABLE FOR ANY INCIDENTAL, DIRECT, INDIRECT, SPECIAL, PUNITIVE OR CONSEQUENTIAL DAMAGES (SUCH AS, BUT NOT LIMITED TO, DAMAGES FOR LOSS OF PROFITS, BUSINESS, SAVINGS, DATA OR RECORDS) CAUSED BY THE USE, MISUSE OR INABILITY TO USE THE PRODUCT. EXCEPT AS STATED HEREIN, NO OTHER WARRANTIES SHALL APPLY. NOTWITHSTANDING THE FOREGOING, CONSUMER'S RECOVERY AGAINST DISTRIBUTOR SHALL NOT EXCEED THE PROCHASE PRICE OF THE PRODUCT SOLD BY DISTRIBUTOR. THIS WARRANTY SHALL NOT EXTEND TO ANYONE OTHER THAN THE ORIGINAL CONSUMER WHO PURCHASED THE PRODUCT AND IS NOT TRANSFERABLE.

Some countries, states or provinces do not allow the exclusion or limitation of incidental or consequential damages or allow limitations on warranties, so limitation or exclusions may not apply to you. This warranty gives you specific legal rights, and you may have other rights that vary from state to state or province to province. Contact your authorized retailer to determine if another warranty applies.

All product names, trademarks, and registered trademarks are property of their respective owners. All company, product, and service names used in this document are for identification purposes only. Use of these names, trademarks, and brands does not imply endorsement.

The Bluetooth® word mark and logos are registered trademarks owned by Bluetooth SIG, Inc., used under license.

Printed in China v1. 05-2021

## Brookstone<sup>®</sup>

Brookstone® trademark, name and logos are trademarks of BKST Brand Holdings LLC and used under license.

Manufactured and Marked by Southern Telecom, Inc. under license.

Southern Telecom Brooklyn, NY 11220

Model No.: BSBTH11