ART+SOUND



AR3082

Vintage Audio Wireless Speaker

User Manual

Before You Begin...

Customer Support

For any questions or problems with your product, please visit our website at customersupport123.com.



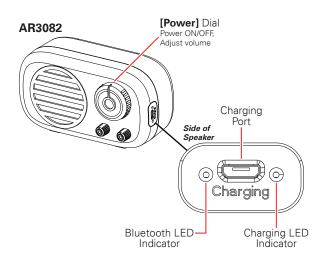
READ CAREFULLY AND KEEPTHIS MANUAL

- THIS DEVICE IS NOT A TOY, do NOT allow children or pets to use or play with this device.
- Do not disassemble, modify, or repair the device.
- Do not expose the unit to extreme temperatures (heat or cold), open flames, humid, or wet conditions.
- Do not submerge in water.
- Low power may cause poor Bluetooth connection or sound distortion.
- . Do not overcharge battery.
- If using with a USB adapter, make sure the adapter is not damaged.
- Do not allow the USB port or the connectors of the supplied USB cable to be exposed to dust, or water, or come into contact with any conductive materials such as liquids, metallic powders, etc.
- This device contains a built-in battery and should not be disposed of with regular household waste. Please consult the local authorities on the correct way to dispose of this device.

In the Box

- AR3082 Wireless Speaker (x1)
- USB Charging Cable (x1)
- User Manual (x1)

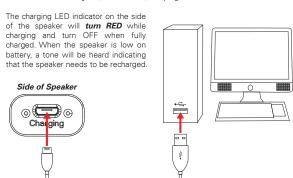
Location of Controls



Getting Started

Charging the Speaker

Insert the small connector of the included USB charging cable into the charging port on the side of the speaker. Insert the large connector into a USB power port or into a **SV USB adapter** (not included) and plud into an electrical outlet.



Powering ON/OFF

Charge the speaker fully before using.

- Turn the [Power] dial on the front of the speaker clockwise until it clicks to power the speaker ON.
- Turn the [Power] dial counterclockwise until it clicks to power the speaker OFF.
 When powered on, the speaker may automatically re-pair to a previously-paired Bluetooth device in range.

Adjusting Speaker Sound

All playback will be adjusted by the controls on your connected device. Volume and bass can be adjusted with the speaker controls below.

- Turn the [Power] dial clockwise to increase volume.
- Turn the [Power] dial counterclockwise to decrease volume.

Bluetooth Pairing

- Power the speaker ON. A tone will be heard, the speaker will enter Bluetooth pairing mode, and the Bluetooth LED indicator on the side of the speaker will quickly flash BLUE.
- Set your mobile device to search for Bluetooth devices. When it appears, select AR3082 from the list of found devices.
- After a successful pairing, a tone will be heard, and the Bluetooth LED indicator will slowly flash BLUE.

Compliance Information

FCC Information

This device complies with Part 15 of the ECC Bules

Caution: Any changes or modifications not expressly approved could void the user's authority to operate the eauipment.

Note: This equipment has been tested and found to comply with the limits for a Class B digital device, pursuant to part 15 of the FCC Rules. These limits are designed to provide reasonable protection against harmful interference in a residential installation. This equipment generates, uses and can radiate radio frequency energy and, if not installed and used in accordance with the instructions, may cause harmful interference to radio communications. However, there is no quarantee that interference will not occur in a particular installation. If this equipment does cause harmful interference to radio or television reception, which can be determined by turning the equipment off and on, the user is encouraged to try to correct the interference by one or more of the following measures:

- Reorient or relocate the receiving antenna.
- Increase the separation between the equipment and receiver.
- Connect the equipment into an outlet on a circuit different from that to which the receiver is connected. Consult the dealer or an experienced radio/TV technician for help.

This device complies with Part 15 of the FCC Rules. Operation is subject to the following two conditions: (1) This device may not cause harmful interference, and (2) this device must accept any interference received, including interference that may cause undesired operation.

Radiation Exposure Information

The device has been evaluated to meet general RF exposure requirement. The device can be used in portable exposure condition without restriction.


WARNING Li-ion Battery Inside

This product is fitted with a Li-ion battery. Do not damage, open, or dismantle the battery and do not use it in damp and/or corrosive conditions. Use only with compatible chargers. Never dispose of batteries in a fire, and never expose them to high temperatures. Do not expose the product to temperatures exceeding 60°C (140°F).

Rating Label Definitions









This symbol signifies and declares that this equipment has battery charging which complies with California CEC and energy efficiency.



Bluetooth This symbol signifies that this is a wireless device powered by Bluetooth® technology.



This symbol represents FCC Declaration of Conformity and compliance.

Warranty Information

90-Day Limited Warranty

Territory: United States/Canada

LIMITED WARRANTY TO ORIGINAL CONSUMER

This product as supplied and distributed new by an authorized retailer is warranted by Southern Telecom, Inc. to the original consumer purchaser against defects in materials and workmanship ("Warranty") as follows:

To obtain warranty service:

- Visit our customer support portal: www.customersupport123.com
- . Select the brand and model of your device
- Select "Service Request" and fill out the form to begin your inquiry
- . Exchanges require dated proof of purchase from an authorized retailer

Your product will be repaired or replaced, at our option, for the same or similar model of equal value if examination by the service center determines this product is defective. Products received damaged as a result of shipping will require you to file a claim with the carrier.

Warranty service not provided

This warrable yoes not otwer damage resulting from accident, misuse, abuse, improper installation or operation, lack in swarable variety in a warrable variety and in the work of the control of the work of the control of the work of the control of the work of

NO WARRANTIES, WHETHER EXPRESS ORI MPLIED, INCLUDING, BUT NOT LIMITED TO, ANY IMPLIED WARRANTIES OF MERCHANTABILITY OR FITTINESS FOR A PARTICULAR PURPOSE, OTHER THAN THOSE EXPRESSIV DESCRIBED ABOVE SHALL APPLY. DISTRIBUTIOR FURTHER DISCLAIMS ALL WARRANTIES AFTER THE EXPRESS WARRANTY PERIOD STATED ABOVE. NO OTHER EXPRESS WARRANTY OR HOLARANTY GIVEN BY ANY PERSON, IRIM OR ENTITY WITH RESPECT TO THE PRODUCT SHALL BE BINDING ON DISTRIBUTIOR, REPAIR, REPLACEMENT, OR REFUND OF THE ORIGINAL PURCHASE PRICE AT DISTRIBUTIOR'S SOLE DISCRETION. ARE THE EXCLUSIVE REMEDIES OF THE CONSUMER, IN NO EVENT WILL DISTRIBUTIOR OR ITS MANUFACTURERS BE LIABLE FOR ANY INCIDENTAL, DIRECT, INDIRECT, SECALA, PUNITIVE OR ONSEQUENTIAL DAMAGES ISUCH AS, BUT NOT LIMITED TO, DAMAGES FOR LOSS OF PROFITS, BUSINESS, SAWINGS, DATA OR RECOMBS, CAUSED BY THE USE, MISSIS OR INABILITY TO USE OFFICIAL STATE OF THE CONSUMER'S RECOVERY AGAINST DISTRIBUTIOR SHALL NOT EXCEPT THE PURPOLACE PRICE OF THE PRODUCT SOLD BY DISTRIBUTIOR. THE WARRANTY SHALL NOT EXCEPT THE AUTHOR THAN THE ORIGINAL CONSILIER.

Some countries, states or provinces do not allow the exclusion or limitation of incidental or consequential damages or allow limitations on warranies, so limitation or exclusions may not apply to you. This warranity gives you specific legal injiths, and you may have other rights that vary from state to state or province to province. Contact your authorized retailer to determine if another warranity applies:

ART+SOUND



Designed in US Printed in China v1. 12-2021